

OUR NINE-MONTH RESULTS 2022
SIKA WITH STRONG PERFORMANCE IN DEMANDING MARKETS

SIKA INVESTOR PRESENTATION BAAR, OCTOBER 21, 2022



1. NINE-MONTH RESULTS 2022 – RECORDS IN SALES, EBIT, PROFIT

2. SIKA'S GROWTH DRIVERS

3. SIKA'S WAY TO NET ZERO

4. UPDATE ON MBCC ACQUISITION

5. OUTLOOK



1. NINE-MONTH RESULTS 2022 – RECORDS IN SALES, EBIT, PROFIT



SIKA WITH STRONG PERFORMANCE IN DEMANDING MARKETS

GROWTH IN LOCAL CURRENCIES OF 18.5%

1. Sales and profit

- Sales growth of 18.5% in local currencies. Record sales of CHF 7,998.5 million (+16.6% in CHF).
- Record operating profit (EBIT) at CHF 1,231.5 million (+16.8%), including profit from divestment of European industrial coatings business plus expenses in connection with acquisition of MBCC Group.
- EBIT margin at 15.4%

2. Key investments

- Two acquisitions: Sable Marco (Canada) and United Gilsonite Laboratories "UGL" (USA)
- Four new plants opened: Tanzania, Ivory Coast, Bolivia, and USA

3. Outlook and strategy

- Growth in local currencies over 15%, surpassing CHF 10 billion for the first time
- Over-proportional increase in EBIT expected
- Confirmation of 2023 strategic targets for sustainable, profitable growth
- Closing of MBCC acquisition is targeted for the first half of 2023



SUCCESSFUL, RESILIENT STRATEGY

KEY INVESTMENTS IN 2022 - CONTINUED EXECUTION

Acquisitions and divestments



Acquisition of Sable Marco, Canada (March 2022)



Closing of transaction related to divestment of European industrial coatings business (April 2022)



Divestment of Aliva (May 2022)



Acquisition of UGL, USA (May 2022)

New plants



Opening of a new plant in the Ivory Coast (February 2022)



Opening of a new plant in Tanzania (February 2022)



Opening of new plant in Bolivia (May 2022)



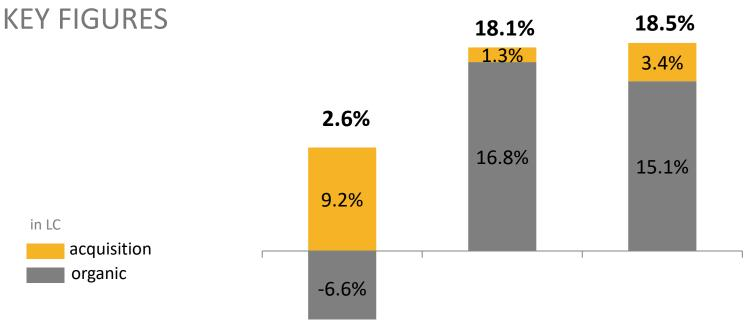
Opening of new plant near Washington D.C. (June 2022)

RECORD RESULTS IN THE FIRST NINE MONTHS OF 2022 KEY FIGURES

in CHF mn	2021	2022	Δ%
Net sales	6,862.7	7,998.5	+16.6%
Gross results as % of net sales	52.6	49.3	
EBITDA	1,327.5	1,521.4	+14.6%
EBIT	1,054.0	1,231.5	+16.8%
Net profit	765.1	885.9	+15.8%



RECORD RESULTS IN THE FIRST NINE MONTHS OF 2022

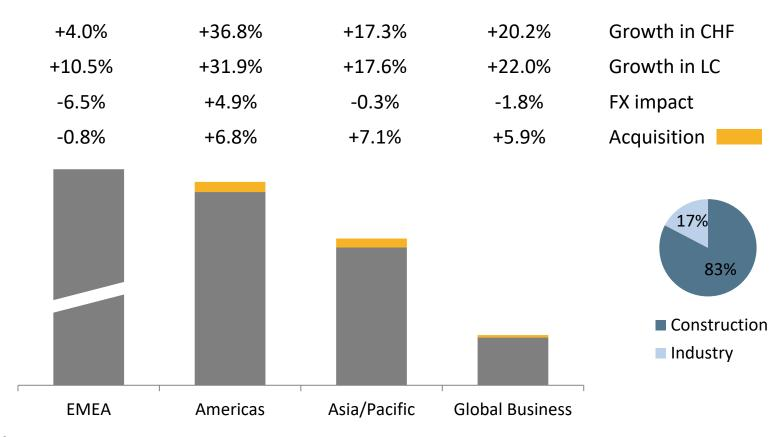


in CHF mn	9M 2020	9M 2021	9M 2022
Net sales	5,805.5	6,862.7	7,998.5



RECORD RESULTS IN THE FIRST NINE MONTHS OF 2022

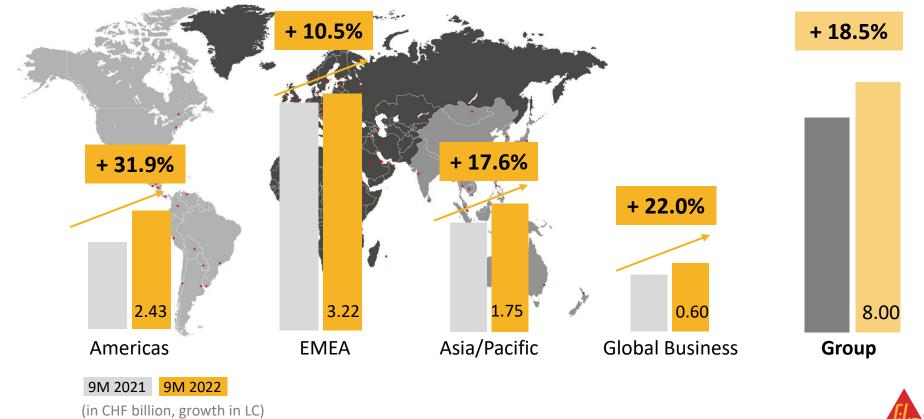
GROWTH IN LOCAL CURRENCIES OF 18.5%





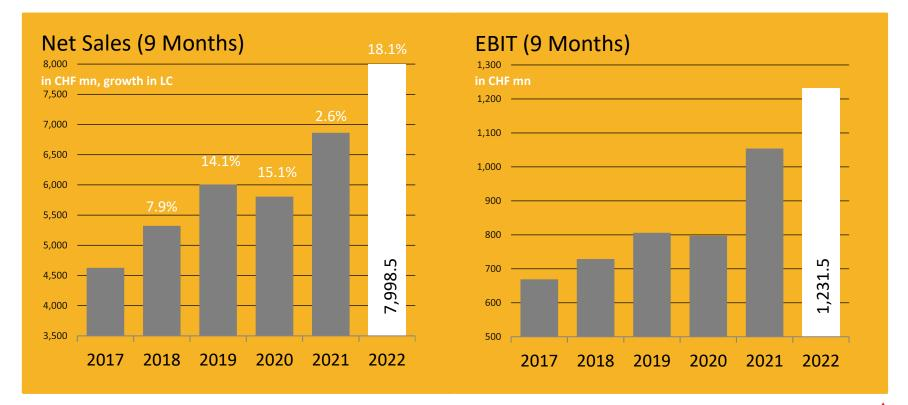
SIKA WITH STRONG PERFORMANCE IN DEMANDING MARKETS

ALL REGIONS WITH DOUBLE-DIGIT GROWTH



SIKA'S GROWTH MODEL DELIVERS

CONTINUOUS STRONG PERFORMANCE





2. SIKA'S GROWTH DRIVERS



RESILIENT STRATEGY – MAJOR MEGATRENDS SUPPORTING GROWTH

FURTHER ACCELERATION THROUGH DIGITALIZATION









Demographic Change



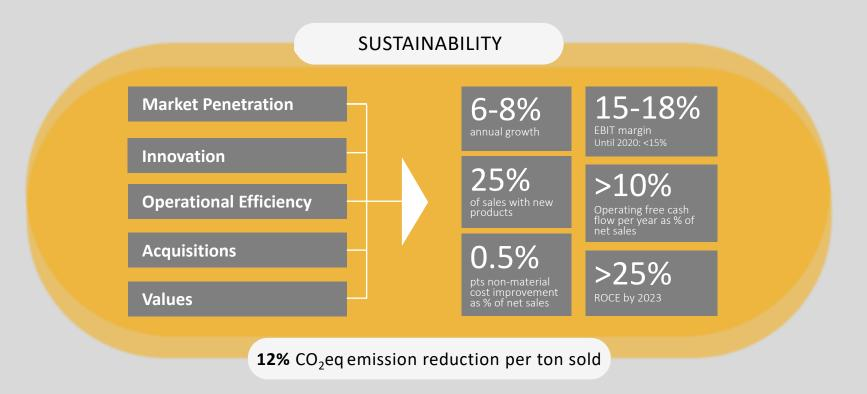
Dynamic Economy





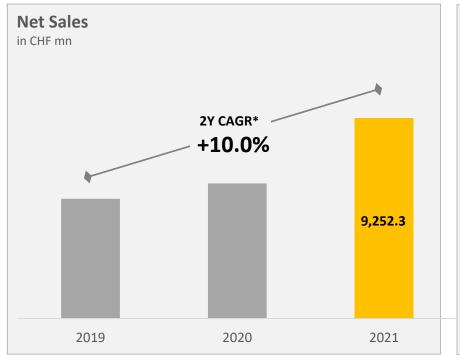
RESILIENT GROWTH STRATEGY 2023

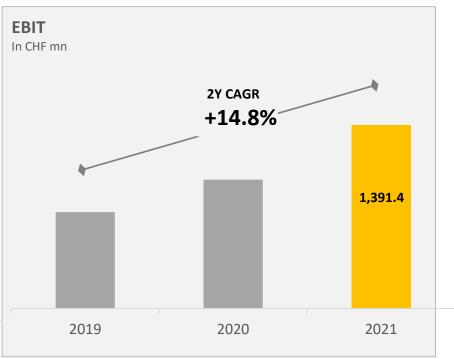
STRATEGIC TARGETS CONFIRMED



SIKA HIGHLIGHTS

STRONG PERFORMANCE DURING TURBULENT YEARS



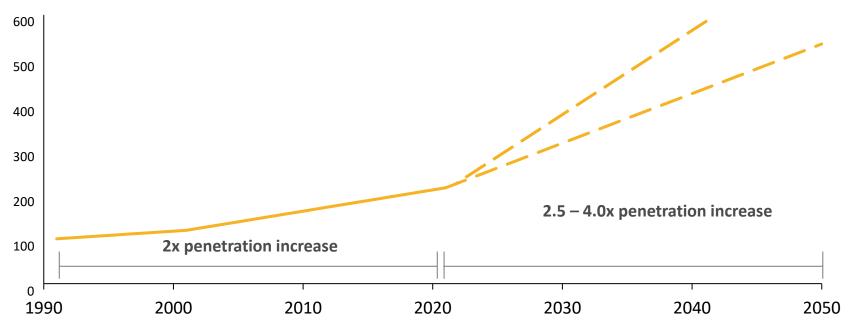




^{*}Growth in % LC

GROWTH DRIVER – CONSTRUCTION CHEMICALS MARKET STRONG PENETRATION INCREASE

Construction chemicals penetration (1991 = 100)



Source: IHS, Freedonia



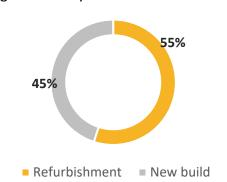
¹⁾ penetration = global construction chemicals market size (CHF) / global construction output (CHF)

GROWTH DRIVER – REPAIR AND REFURBISHMENT

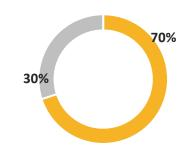
HIGHLY RESILIENT THROUGH THE CYCLES

- High resilience of refurbishment through economic cycles
- Corrective maintenance cannot be postponed
- Large backlog of projects for corrective maintenance in Europe and the USA
- Regulations and building standards make refurbishment mandatory
- Urbanization and densification drive the need for refurbishment

55% of Group sales in construction generated by refurbishment



In mature markets, 70% of sales in construction generated by refurbishment













GROWTH DRIVER – EMERGING MARKETS CONTINUOUS STRONG GROWTH

- Enormous need for infrastructure, energy and power, real estate
- Expansion of supply chain footprint
- Acquisitions to leverage our market access
- Increased demand to meet international construction standards
- Need for qualified workforce in emerging markets





GROWTH DRIVER – INFRASTRUCTURE PROGRAMS

CHF 10 TRILLION PLANNED STIMULI

US infrastructure investments running into the billions

approx. CHF

850
billion

EU working towards climate neutrality approx. CHF

China invests in technology and infrastructure

approx. CHF

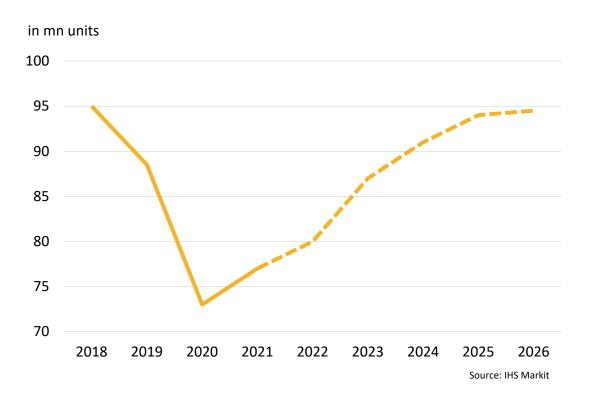
8,000 billion

- Extensive infrastructure growth programs stimulate economies
- Government initiatives in many countries are tied to environmental legislation



GROWTH DRIVER – GLOBAL AUTOMOTIVE PRODUCTION

RECOVERY EXPECTED IN THE NEXT FEW YEARS



Strong recovery expected

- Backlog in demand
- Supply chain "normalization"
- E-vehicle demand

- Global automotive production
- Forecast (as of May 2022)



GROWTH DRIVER – OUR PEOPLE UNIQUE CORPORATE CULTURE

Courage for Innovation
Customer First
Empowerment and Respect
Manage for Results
Sustainability and Integrity





3. OUR WAY TO NET ZERO



SUSTAINABILITY AND OUR WAY TO NET ZERO

CONTINUE TO GROW AND REDUCE GREENHOUSE GAS

MAKING A POSITIVE IMPACT

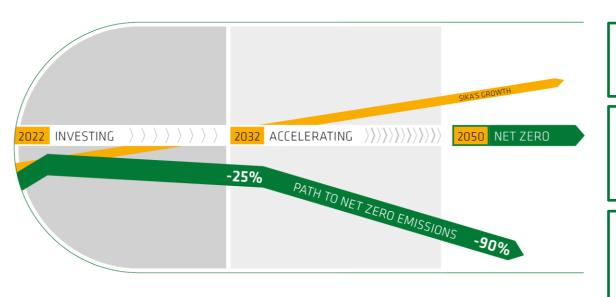
- 40% of global CO₂ emissions attributable to construction and building sector
- Road traffic responsible for 20% of global CO₂
- Huge opportunity as potential for progress is immense
- Sika possesses the solutions and innovative strength to enable the necessary transformation

OUR COMITTMENT

- We continue our growth strategy and engage our innovative developments to decouple growth from greenhouse gas emissions
- We enable our customer on their journey to Net Zero.
- Our way to Net Zero:
 - -25% until 2032
 - -90% until 2050



SIKA'S NET ZERO ROADMAP



OUR KEY LEVERS

Education and capacity building to improve material efficiency and circularity

Accelerated use of alternative low carbon supplies

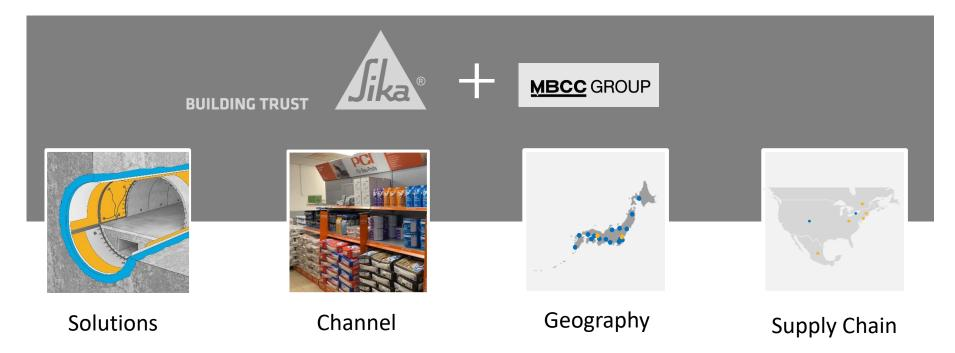
Continued focus on operational efficiencies

Partnerships with key suppliers who support Sika's path to net zero Development of **new innovative solutions** for construction and industry





COMPLEMENTARY IN MANY WAYS






WE WILL HAVE AN EVEN STRONGER PRODUCT RANGE TOGETHER

Underground Construction

Sikaplan®

PVC membrane for waterproofing and waterproofing products



MBCC UGC

products for shotcrete, fibers, injections

Offshore Wind Installation

Sika Power®

epoxy-based toughened adhesive to produce extra-long blades




MasterFlow

Grouts specialized for offshore wind turbine installations (DNV GL certified)

High-performance industrial floors

Sikafloor®

High performance epoxy sealing and self smoothing coatings for industrial flooring






Ucrete

Unique polyurethane resin technology for industrial floors

Floor Covering Applications

Sikafloor®

self-leveling screeds for both new build and renovation applications



Thomsit

adhesives for both wood floor and luxury vinyl tile

UNCONDITIONAL APPROVALS IN MOST JURISDICTIONS

Unconditional approvals received in most jurisdictions






DIVESTMENTS REQUIRED IN ADMIXTURE BUSINESS

Process ongoing divestment of admixture business



Scope: up to CHF 850 million







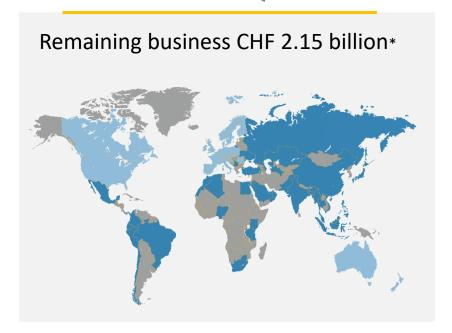


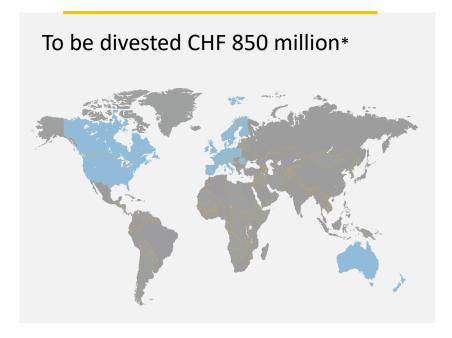


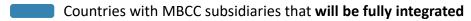




DIVESTMENTS REQUIRED IN ADMIXTURE BUSINESS







Countries with MBCC subsidiaries where admixture business will be divested



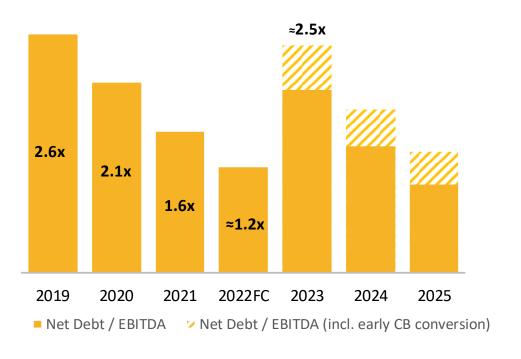
^{*}Based on full year 2021 figures

FINANCING AND LEVERAGE CONSIDERATIONS FINANCIAL TERMS OF TRANSACTION REMAIN VERY ATTRACTIVE

- Financing through cash and debt instruments
 - Fully committed bridge loan facility
 - Long-term funding over combination of cash-on-hand, bank loans and bonds
 - Expected annual interest cost of CHF 90 million
- Strong deleveraging profile
 - Starting from a strong base
 - Divestments reduce initial capital outlay
 - Strong deleveraging profile even without early conversion of existing Convertible
 Bond



FINANCING AND LEVERAGE CONSIDERATIONS HISTORICAL AND EXPECTED LEVERAGE DEVELOPMENT



- 2023 Leverage expected at ≈2.5x
- With early Convertible Bond conversion at around 0.5 turns lower
- Fast deleveraging similar deleveraging profile as with Parex



UPDATE ON MBCC ACQUISITION CONFIRMATION OF STRATEGIC FIT

- Synergies: CHF 160-180 million
- 2023 Leverage expected at ≈2.5x
- Funding structure of MBCC acquisition unchanged
- Favorable FX impact
- Closing targeted in first half of 2023





5. OUTLOOK



ANNUAL SALES TARGET FOR 2022 RAISED CONTINUATION OF SUCCESSFUL GROWTH STRATEGY

- Sales increase by over 15% in local currencies
- Surpassing CHF 10 billion for the first time
- Over-proportional EBIT increase expected for the year
- Confirmation of 2023 strategic targets for sustainable, profitable growth

Expected sales for 2022

>10 billion CHF





THANK YOU FOR YOUR ATTENTION



FORWARD-LOOKING STATEMENT

This presentation contains certain forward-looking statements. These forward-looking statements may be identified by words such as 'expects', 'believes', 'estimates', 'anticipates', 'projects', 'intends', 'should', 'seeks', 'future' or similar expressions or by discussion of, among other things, strategy, goals, plans or intentions. Various factors may cause actual results to differ materially in the future from those reflected in forward-looking statements contained in this presentation, among others:

- Fluctuations in currency exchange rates and general financial market conditions
- Interruptions in production
- Legislative and regulatory developments and economic conditions
- Delay or inability in obtaining regulatory approvals or bringing products to market
- Pricing and product initiatives of competitors
- Uncertainties in the discovery, development or marketing of new products or new uses of existing products, including without limitation negative results of research projects, unexpected side-effects of pipeline or marketed products
- Increased government pricing pressures
- Loss of inability to obtain adequate protection for intellectual property rights
- Litigation
- Loss of key executives or other employees
- Adverse publicity and news coverage

Any statements regarding earnings per share growth are not a profit forecast and should not be interpreted to mean that Sika's earnings or earnings per share for this year or any subsequent period will necessarily match or exceed the historical published earnings or earnings per share of Sika.

For marketed products discussed in this presentation, please see information on our website: www.sika.com

All mentioned trademarks are legally protected.

